

### THEODORE ALEXANDER

TAilor fit

### TAILORED TO FIT YOUR STYLE



#### GENERAL

Items included in this Catalog may not be represented in the Theodore Alexander showroom.

Each of the unique items featured in this Catalog are the subject of copyright protection in the United States and throughout the world.

Some items in this Catalog may not be available in certain Region or Country.

#### APPEARANCE

All Theodore Alexander products are manufactured to the highest standards and with the utmost care and attention to detail. Whilst we make every effort to accurately reproduce the colours of the furniture illustrated, differences in texture, grain and colour are inherent in all natural woodwork and should be expected as the individual characteristics of materials used. Variations in these qualities are not manufacturing defects and will not be accepted as such for the purpose of claims. Some changes in colour or texture may occur during the life cycle of the product, particularly in leather, wood and veneer.

All exposed surfaces of Theodore Alexander furniture are prepared, sanded and finished, even though at times they are not visible. This includes the undersides, the back and the inside of the drawer boxes amongst others.

While our fabrics and leather are sourced from the finest upholstery manufacturers, we are unable to provide a guarantee on fabrics or leather, including COM. Theodore Alexander can take no responsibility for wearability of fabric and leather or alternations to the fabrics and leather after it has shipped. We recommend the use of a professional upholstery dry cleaner in case of soiling or wear.

Items are photographed in studio conditions and the appearance of the actual items may vary from that shown

#### DIMENSION, SPECIFICATIONS AND STYLE

All dimensions listed are approximate given the hand crafted nature or our product and the variation in fabrics used. There may be a difference of up to 2" from listed dimensions.

When giving overall dimensions we may use some rounding.

Product specifications are not binding and we reserve the right to make changes without notice. Please refer to your shipment for final sizes and specifications.

Where descriptions refer to particular historical styles, this does not indicate the product stems from this period in any aspect other than in design inspiration.

#### INTELLECTUAL PROPERTY

We are proud of the unique designs created by our skilled designers and craftsmen. To protect your investments, infringements of any proprietary (trademarked, patented, copy righted or otherwise protected) design or right will be pursued to the full extent of the law. We will take legal action against any person and / or company that knowingly or unknowingly infringes upon our intellectual property rights. Trademarks, collection names, design and design elements in the Catalog may be the subject of pending and issued copyrights, trademark registrations and patents.

All images and text contained in this Catalog are the sole property of Theodore Alexander or its subsidiaries and may not be use or reproduced in any medium without the expressed written consent of Theodore Alexander.

#### PRODUCT CARE

To learn more about caring for your furniture, visit our care page on theodorealexander.com







PILLOW







BUMPER OTTOMAN T312/T412





T323/T423 (2) 20", (2) 18"THROW PILLOWS

ARMIESS SOFA

T332/T432





LEFT ARM LOVESEAT T363/T463









LEFT ARM SOFA T367/T467 (1) 20", (1) 18" THROW PILLOWS

**RIGHT ARM SOFA** T368/T468 (1) 20", (1) 18" THROW PILLOWS





RIGHT ARM CHAISE T342/T442 (1) 20", (1) 18" THROW PILLOWS

SOUARE CORNER



(1) 20", (1) 18" THROW

PILLOWS





## **CHOOSE YOUR STYLE**



OTTOMAN



LOVESEAT T320/T420 (2) 20"THROW PILLOWS



GRAND SOFA T325/T425 (2) 20", (2) 18" THROW PILLOWS



RIGHT ARM LOVESEAT T364/T464 (1) 20", (1) 18" THROW PILLOWS



LEFT ARM CORNER SOFA T353/T453 (2) 20", (2) 18" THROW PILLOWS



CURVED CORNER T376/T476 (2) 20", (1) 18" THROW PILLOWS





LONG LOVESEAT T321/T421 (2) 20" THROW PILLOWS



ARMLESS CHAIR T330/T430



LEFT ARM LONG LOVESEAT T365/T465 (1) 20", (1) 18" THROW PILLOWS

**RIGHT ARM CORNER SOFA** T354/T454 (2) 20", (2) 18" THROW PILLOWS



ANGLE CORNER T377/T477 (2) 20", (1) 18" THROW PILLOWS



OTTOMAN AND A HALF



MID SIZE SOFA (2) 20", (2) 18" THROW PILLOWS



ARMLESS LOVESEAT T331/T431

RIGHT ARM LONG LOVESEAT T366/T466 (1) 20", (1) 18" THROW PILLOWS



LEFT ARM CHAISE T341/T441 (1) 20", (1) 18"" THROW PILLOWS



### **CHOOSE YOUR** DEPTH





T300 SERIES STANDARD DEPTH 37"D (21"INS D)

T400 SERIES RELAXED DEPTH 40"D (24" INS D)



T300 SERIES CHAISE DEPTH 66"D



**T400 SERIES** CHAISE DEPTH 69″D

# **CHOOSE YOUR BACK STYLE**





LOOSE STRAIGHT KNIFE EDGE 31"H Back 36"H w/Pillows

LOOSE T KNIFE EDGE BOXED



TIGHT PULLOVER

31"H Back

36"H w/Pillows



**CHOOSE YOUR** ARM STYLE



4" TRACK

4"W x 24.5"H



5" TRACK 5"W x 24.5"H

7.5" TRACK 7.5"W x 24.5"H



KEY TRACK ENGLISH ARM 7"W x 23.5"H 5.5"W x 24.5"H



SCROLL ARM WITH PANEL

7.5"W x 25"H





#### STRAIGHT CUSHION WITH FLUSH ARM

(NOT AVAILABLE WITH ENGLISH ARM)



SHELTER ARM 8″W x 25″H



PLEATED SCROLL ARM 7.5"W x 25"H



SIMPLE SCROLL ARM STRAIGHT SCROLL

ARM WITH PANEL 7.5"W x 25"H



LOOSE STRAIGHT 31"H Back 36"H w/Pillows



LOOSE T BOXED 31"H Back 36"H w/Pillows



MULTI-PILLOW 20" & 22" KNIFE EDGE 36″H



TIGHT SCROLL WITH PANEL

36″H



#### **T-CUSHION WITH** SET BACK ARM

(NOT AVAILABLE WITH SCROLL ARM WITH PANEL)



# NUMBER OF **SEAT CUSHIONS**





### **CHOOSE YOUR BASE STANDARD**





TAPERED MAPLE 3"H x WIDTH OF ARM

TALL TAPERED MAPLE 3"W x 5"H



**BLOCK MAPLE** 2"H x WIDTH OF ARM



FLOATING



And Will Accept A Serpentine Shape Base With Simple Back Leg

TURNED MAPLE 4.5″D x 5″H \* Turned Legs Are Placed At The Front Only (Excluding Ottomans)







PLINTH 2"H x DIMENSION OF BASE



ANTIQUE BRONZE METAL 9.5"W x 5.5"H

9.5"W x 5.5"H





**SWIVEL** Only available on T301/T401 Chair with floating base, kick pleat skirt or waterfall skirt.



**KICK PLEAT SKIRT** 



MAPLE BUNN 5″D x 3″H



- ADD TWO 20" PILLOWS
- ADD TWO 18" PILLOWS
- ADD WELT

ADD BISCUIT TUFTING TO BACK

ADD BISCUIT TUFTING TO SEAT

• ADD 3/8" NAILHEADS TO BASE (OLD BRONZE OR POLISHED NICKEL)

### **DECORATIVE DETAILS**



WATERFALL SKIRT



3.5"W x 4.5"H



TA <i>ilor fü</i>	F	KEY TRACK ARM		SCROLL ARM WITH PANEL 7.5"		ENGLISH ARM 7"		SHELTER ARM	
<b>1</b> 1 <b>1</b> 000 ju									
		Outside Width	Inside Width	Outside Width	Inside Width	Outside Width	Inside Width	Outside Width	Inside Width
CHAIR * 01		33	22	37	22	35	22	38	22
CHAIR & HALF 05		45	34	49	34	47	34	50	34
LOVESEAT 20		63	52	67	52	65	52	68	52
LONG LOVESEAT 21		69	58	73	58	71	58	74	58
MID SIZE SOFA 22		81	70	85	70	83	70	86	70
SOFA * 23		87	76	91	76	89	76	92	76
LONG SOFA 24		93	82	97	82	95	82	98	82
GRAND SOFA 25		99	88	103	88	101	88	104	88
ARMLESS CHAIR * 30		26		26		26		26	
ARMLESS LOVESEAT * 31		52		52		52		52	
ARMLESS SOFA * 32		78		78		78		78	
LEFT ARM LOVESEAT * 63		57	52	59	52	58	52	60	52
RIGHT ARM LOVESEAT * 64		57	52	59	52	58	52	60	52
LEFT ARM LONG LOVESEAT *65		69	64	71	64	70	64	72	64
RIGHT ARM LONG LOVESEAT *66		69	64	71	64	70	64	72	64
LEFT ARM SOFA * 67		83	78	85	78	84	78	86	78
RIGHT ARM SOFA *68		83	78	85	78	84	78	86	78
	300	94	7/	96	7/	95	7/	97	- 76
LEFT ARM CORNER SOFA * 53	400	97	- 76	99	76	98	- 76	100	
	300	94	- 76	96	- 76	95	- 76	97	- 76
RIGHT ARM CORNER SOFA * 54	400	97		99		98		100	
LEFT ARM CHAISE * 41		31	26	33	26	32	26	34	26
RIGHT ARM CHAISE * 42		31	26	33	26	32	26	34	26
	300	37	24	37		37	24	37	- 24
SQUARE CORNER 75	400	40	24	40	24	40	24	40	
CURVED CORNER 76		56		56		56		56	
ANGLE CORNER 77		64		64		64		64	

	OTTOMAN	LONG OTTOMAN	OTTOMAN AND HALF		
OTTOMAN SIZE	22 x 20 x 18	28 x 22 x 18	34 x 24 x 18		
RECOMMENDED USE	For chairs with straight seat shions	For chairs with T seat shions	For chair and a halfs with straight seat cushions		


<b>4" TRACK ARM 5" TRACK ARM</b> 4" 5"		5″ TRACK ARM		7.5" TRACK ARM		PLEATED SCROLL ARM		SIMPLE SCROLL ARM		STRAIGHT SCROLL ARM WITH PANEL		
		7.5"		7.5″		7.5"		7.5"				
Outside Width	Inside Width	Outside Width	Inside Width	Outside Width	Inside Width	Outside Width	Inside Width	Outside Width	Inside Width	Outside Width	llnside Width	
31	22	33	22	38	22	38	22	38	22	38	22	
43	34	45	34	50	34	50	34	50	34	50	34	
61	52	63	52	68	52	68	52	68	52	68	52	
67	58	69	58	74	58	74	58	74	58	74	58	
79	70	81	70	86	70	86	70	86	70	86	70	
85	76	87	76	92	76	92	76	92	76	92	76	
91	82	93	82	98	82	98	82	98	82	98	82	
97	88	99	88	104	88	104	88	104	88	104	88	
2	26	26		26		26		26		26		
5	52	52		52 52		52	52		52			
7	78	7	78		78		78		78		78	
56	52	57	52	59	52	59	52	59	52	59	52	
56	52	57	52	59	52	59	52	59	52	59	52	
68	64	69	64	71	64	71	64	71	64	71	64	
68	64	69	64	71	64	71	64	71	64	71	64	
82	78	83	78	85	78	85	78	85	78	85	78	
82	78	83	78	85	78	85	78	85	78	85	78	
93	93 76	94	94 97 76	96	76	96	76	96	76	96	76	
96	70	97		99	70	99	70	99	70	99	70	
93	- 76	94	76	96	76	96	76	96	76	96	76	
96	70	97	/0	99	70	99	70	99	,0	99	70	
30	26	31	26	33	26	33	26	33	26	33	26	
30	26	31	26	33	26	33	26	33	26	33	26	
37	24	37	24	37	24	37	24	37	24	37	24	
4	10	40	24	40	24	40	24	40	27	40	24	
56 56		56 56		6	56			56				
e	54	6	4	64		64		64		64		


LONG OTTOMAN AND HALF	BUMPER OTTOMAN 300	BUMPER OTTOMAN 400
40 x 26 x 18	32 x 36 x 19	32 x 39 x 19
For chair and a halfs with T seat cushions	For bumper ottoman partnered with 37"D armless sectional components	For bumper ottoman partnered with 40″D armless sectional components


\*AVAILABLE BY THE INCH



# **CHOOSE YOUR FINISH** (WOOD LEGS ONLY)


































A ASTRONESS



THEODORE ALEXANDER

TheodoreAlexander.com | Otheodore\_alexander\_official